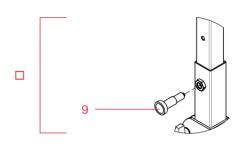
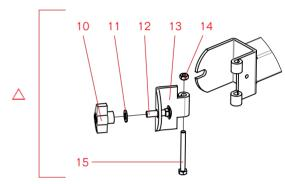


16

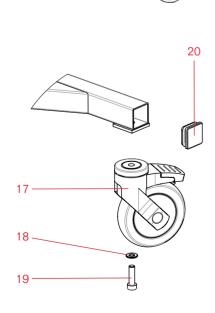


## Parts Schematic Gong Stand





Each connection uses the same clamp and hardware.



Pos #	Model #	Description
1	621	Base for gong stand, assembled
2	622	Vertical support for gong stand, assembled
3	623	Height adjustment rod and holder for gong stand, assembled
4	624	T-piece for gong stand, assembled
5	625	Damper and damper holder for gong stand, assembled
		Damper and holder not available separately
6	626	Hanging hooks for gong stand, 2 assembled pieces
		Hooks only available as a set of 2
7	627	Mallet hook for gong stand, assembled
8	628	Shore for gong stand, assembled
9	PB132	Quick release indexing pin, M12 x 1.5
10	PB522	Wingnut open ( wingwidth 40 mm ) m8 black
11	PB427	Plain washer m8, black
12	PB100	Flat countersunk square neck bolt m8x30
13	PM023	Clamp for connection piece, black
14	PB329	Selflocking hexagon nut cleveloc m6, black
15	PB022	Hexagon head bolt-steel m6x70
16	PB509	Wing-screw plastic (wingwidth 40mm ) m8x20
17	PBW12	Wheel, 100 mm, with double break
18	PB408	Plain washer m10
19	PB206	Hexagon socket head cap screw m10x35
20	PBS15	Push in plastic plug, black (40 x 40 x 3)